

## **TABLE OF CONTENTS**

Nationwide Crime Analysis - February 2021 vs 2020	1
Nationwide Crime Statistics - February 2021 vs 2020	3
Murder	4
Sexual Offences	6
Armed Robbery	7
Housebreaking	10
Stealing from a Vehicle	12
Stolen Vehicle	13
New Providence Reported Crime Statistics	15
New Providence Divisional Breakdown	16
Grand Bahama Reported Crime Statistics	17
Grand Bahama Divisional Breakdown	18
Family Islands Reported Crime Statistics	19
Family Islands Divisional Breakdown	20
Cybercrime	21
Crime Scene Investigations	21
Firearm Seizures	22
Drug Seizures	23
Missing Persons	24
Emergency Powers Order (Breach)	25
Other Police Activities	26
Complaints Against Police Officers	27
Fire Calls	28
Miscellaneous Offences	29
Domestic Related Cases	31
Gender Based Matters	33
Police Involved Shootings	34
Suicide Related Incidents	35
Drowning Incidents	36
Sudden Death – Natural Causes	37
Financial Crimes	38
Immigration Violations	40
Human Smuggling	41
Traffic Incidents	42
Training	43

## Nationwide Crime Analysis February 2021 vs 2020

Preliminary figures for February 2021 indicate that major crimes decreased by 23% with 319 cases, compared to 413 in 2020. Crimes against the person increased by 8% with 70 incidents, compared to 65 in 2020. Property crimes decreased by 28% with 249 incidents, compared to 348 in 2020. There were regional decreases in New Providence and the Grand Bahama District at rates of 23% and 33% respectively when compared to 2020.

**Homicides** increased by 50% with 12 incidents, compared to 8 over the same period in 2020. There were 10 murders in New Providence, 1 in Grand Bahama and 1 in the Eleuthera Division. The murder solvency rate for the period stands at 75%. Victims between the ages of 18 and 35 represented 58% of all homicides. Based on preliminary figures, homicides were more likely to occur on a Monday than any other day of the week. Homicides were more prevalent in the **Southern Division** which accounted for 33% of the overall total. Fatal gunshot wound was the leading cause of death for homicides accounting for 8 incidents.

Armed robberies decreased by 24% with 25 incidents, compared to 33 over the same period in 2020. **Armed robberies** occurred mostly between the hours of 6pm and 10pm. Based on preliminary figures, armed robberies were more likely to occur on a Saturday than any other day of the week. Armed robberies were more prevalent in the **South Central Division** which accounted for 32% of the overall total. Most armed robberies occurred on the streets with business establishments close behind. Firearms continue to be the weapon of choice for the commission of armed robberies. Males represented the highest percentage of victims at 62%, compared to female victims at 38%.

**Robberies** increased by 83% with 11 incidents, compared to 6 over the same period in 2020. Robberies occurred mostly between the hours of 6pm and 8pm. Based on preliminary figures, robberies were more likely to occur on a Wednesday than any other day of the week. Males represented the highest percentage of victims at 81%, compared to female victims at 19%.

**Stolen vehicles** decreased by 23% with 27 incidents, compared to 35 over the same period in 2020. **Hondas** and **Nissans** were the most targeted vehicles of choice representing 37% and 30% respectively. Honda Accord, Honda CR-V, Nissan Bluebird and Nissan Cube vehicles were the predominant models stolen. Residences were the most targeted locations and the **Eastern Division** accounted for the majority of stolen vehicles at 19%. Twenty-two percent of stolen vehicles in February 2021 were recovered.

**Stealing from vehicles** decreased by 21% with 52 incidents, compared to 66 over the same period in 2020. The most frequent items stolen included wallets/purse, electronics and power tools. Nissan Notes, Cubes and Honda Accords were the most targeted vehicles for this crime. Based on preliminary figures, stealing from vehicles were more likely to occur on a Sunday or Tuesday than any other day of the week. Stealing from vehicle cases were more prevalent in the **Southwestern Division** which accounted for 15% of the overall total for the month.

**Housebreakings** decreased by 17% with 60 incidents, compared to 72 over the same period in 2020. **New Providence District** accounted for 41 or 68% of all housebreakings, most of which occurred in the **Southwestern** Division. **Grand Bahama including Abaco and Bimini** accounted for 11 or 18% of housebreakings. The **Family Islands District** accounted for the remaining 14%, most of which occurred in Eleuthera with 3 incidents.

For the period in review, a total of 26 **firearms** and 432 rounds of ammunition were discovered and/or seized throughout the Commonwealth of The Bahamas. As a result, 23 persons were charged with possession of illegal firearms. Additionally, **ShotSpotter** detected a total of 103 gunshot incidents, consisting of 75 multiple shots and 28 single shot incidents, totaling 365 rounds discharged.

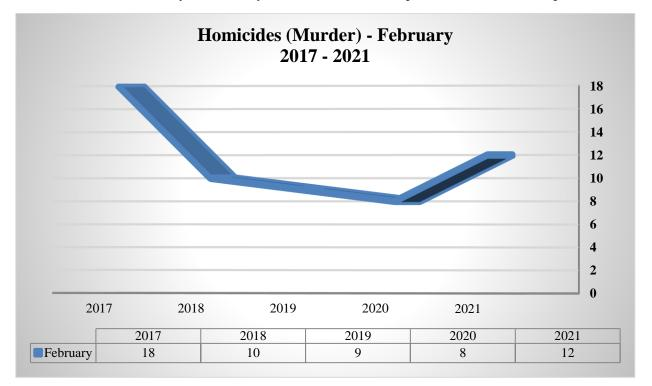
There were 269 breaches to the Emergency Powers Order including 106 curfew violations and 163 other breaches. Furthermore, officers of the Royal Bahamas Police Force conducted 937 field check patrols, 100 road checks and executed 91 warrants of arrest throughout the Commonwealth of The Bahamas. As a result of these efforts, 160 persons were arrested and 124 suspects were charged for possession of dangerous drugs.

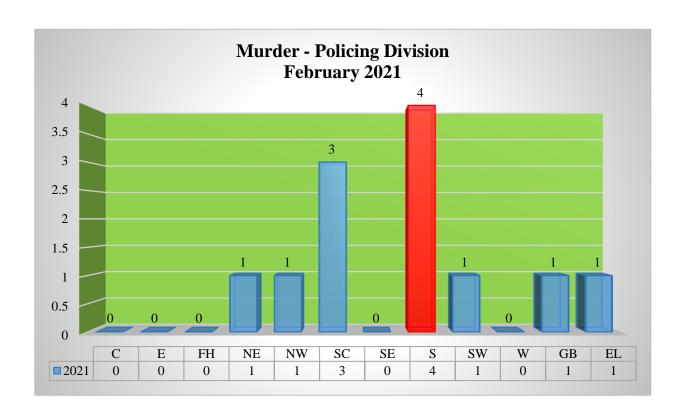
# Nationwide Crime Statistics February 2021 vs 2020

Crimes Against the Person	2021	2020	% CHANGE
Murder	12	8	50
Attempted Murder	0	1	-100
Manslaughter	0	0	0
Rape	4	4	0
Attempted Rape	2	2	0
Unlawful Sexual Intercourse	12	8	50
Armed Robbery	25	33	-24
Robbery	11	6	83
Attempted Robbery	4	3	33
Sub-Total	70	65	8
Crimes Against the Property	2021	2020	% CHANGE
Burglary	4	19	-79
Housebreaking	60	72	-17
Shopbreaking	20	54	-63
Stealing	86	102	-16
Stealing from Vehicle	52	66	-21
Stolen Vehicle	27	35	-23
Sub-Total	249	348	-28
Total	319	413	-23

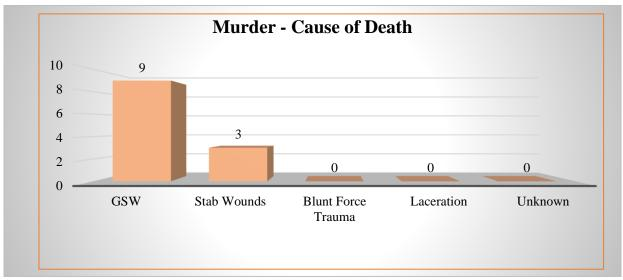
#### Murder

In 2021, murders for January increased by 50% with 12 cases compared to 8 over the same period in 2020.





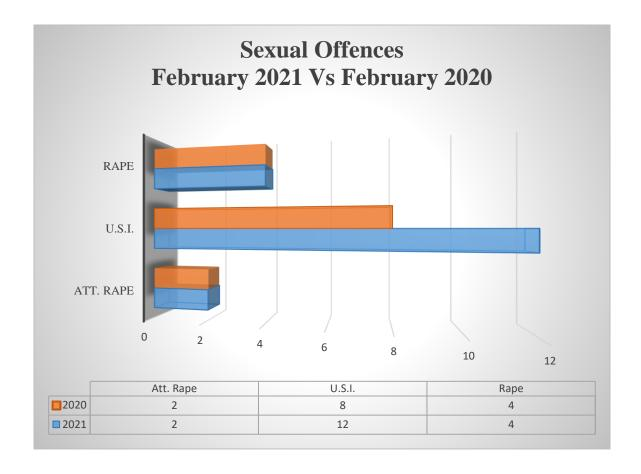






#### **Sexual Offences**

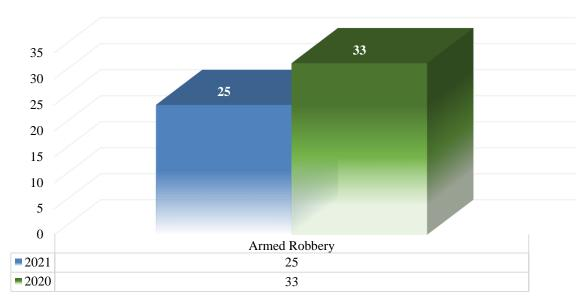
For the month of February 2021, reports of sexual offences increased by 29% with 18 incidents, compared to 14 over the same period 2020. These offences include rape, unlawful sexual intercourse and attempted rape. Investigators have noted a recent trend in sexual offences cases where women are targeted whilst walking alone on sparsely populated streets in the evenings. (N.B. Unlawful sexual intercourse includes incest).

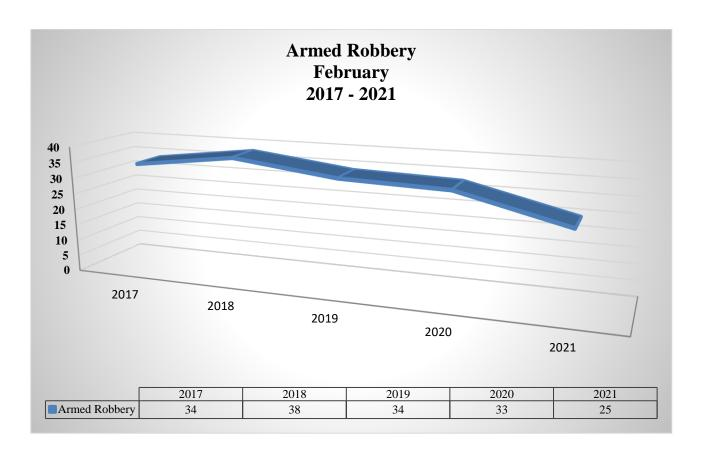


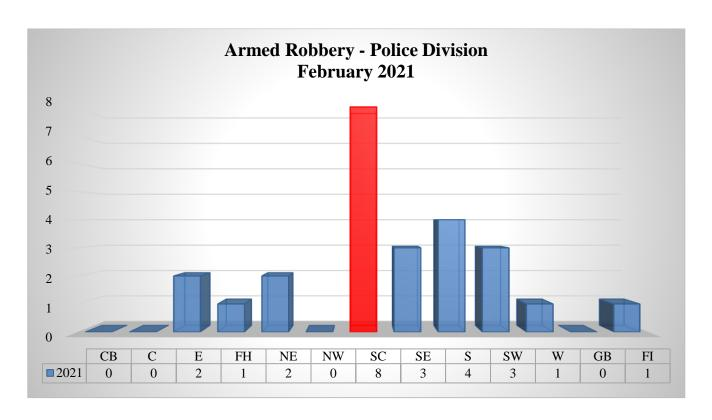
## **Armed Robbery**

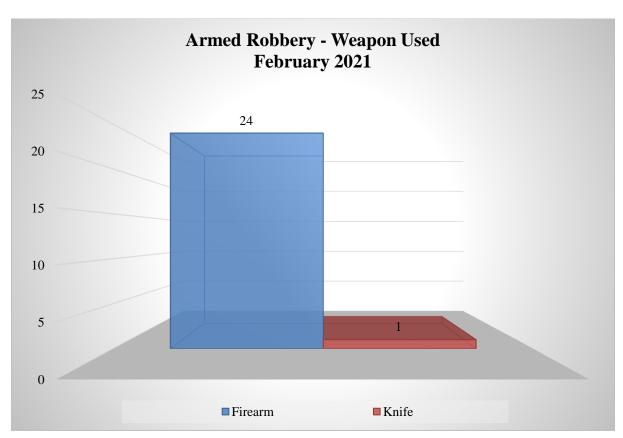
For the period in review, armed robberies decreased by 24% with 25 incidents, compared to 33 in 2020.

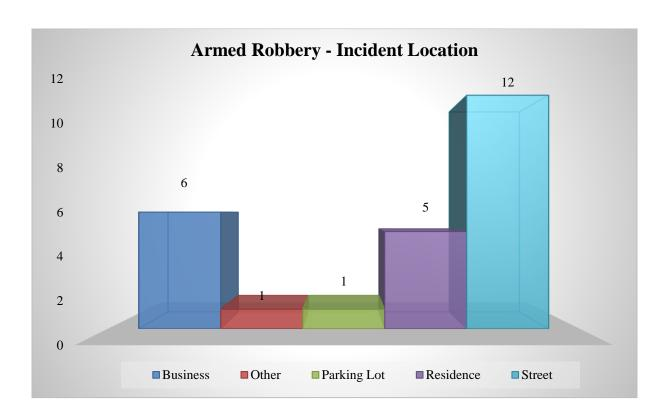
# Armed Robbery February 2021 vs 2020

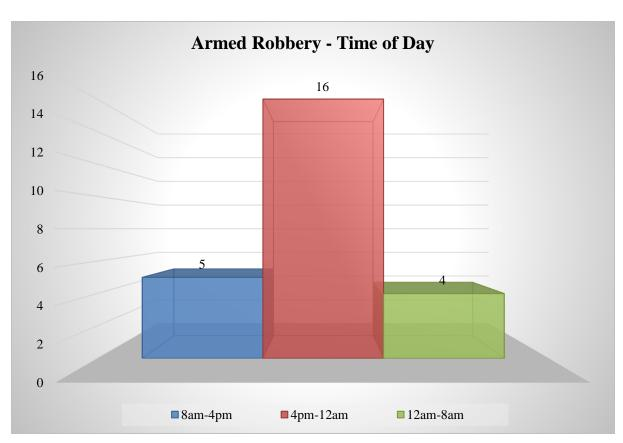






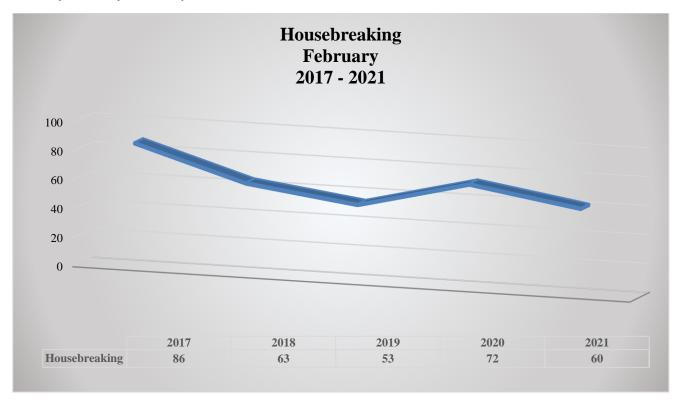


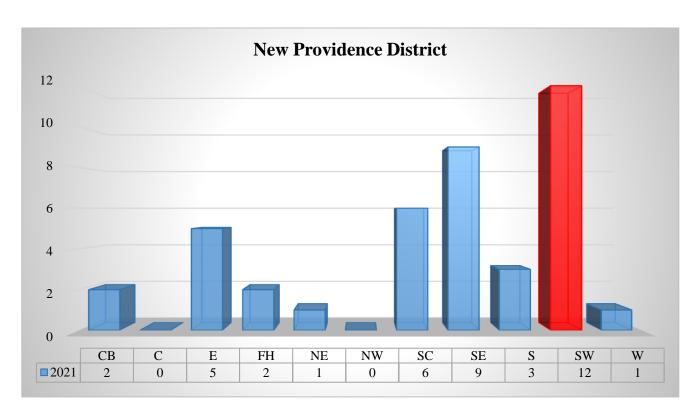


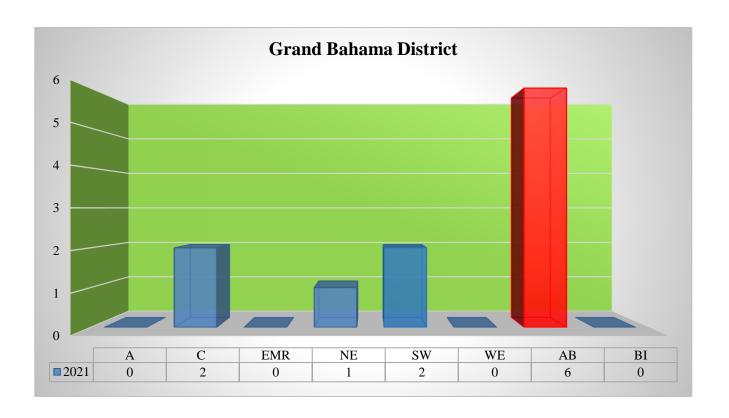


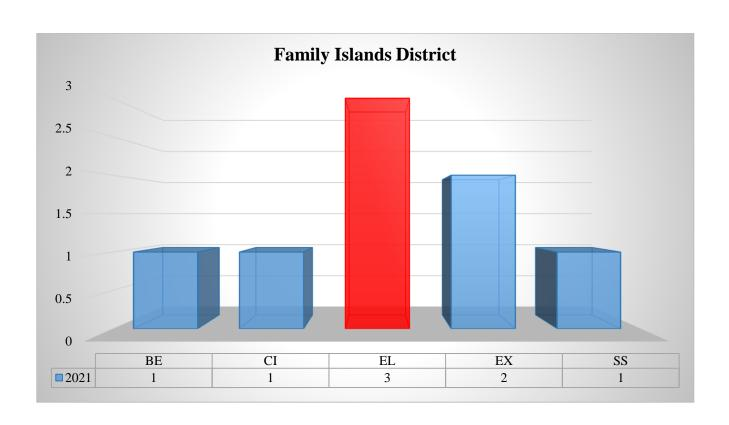
## Housebreakings

For the period February 2021, housebreaking decreased by 17% with 60 incidents, compared to 72 over the same period in 2020. Based on preliminary figures, housebreakings were more likely to occur on a Monday than any other day of the week.



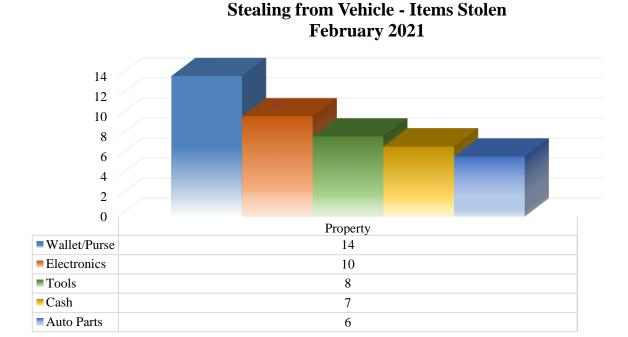




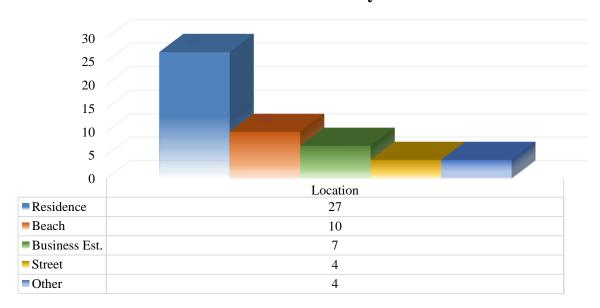


## **Stealing from Vehicle**

Items of choice stolen from vehicles mostly consisted of wallet/purse, electronics, tools, cash and auto parts. Other items consisted of personal documents, jewelry and audio speakers. Residences and beaches were the most targeted areas for this crime representing a combined total of 71%. Other locations include cemetery and open yards. Stealing from vehicles mostly occurred with the Cable Beach division.

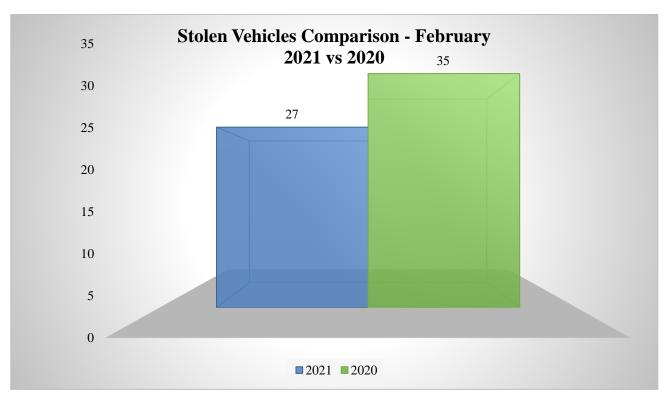


# Stealing from Vehicle - Location Type February 2020

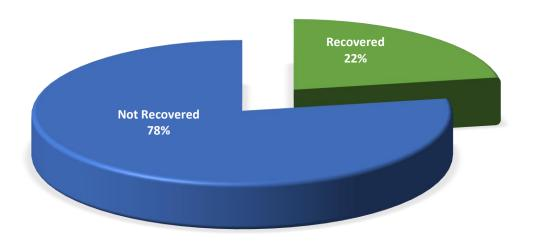


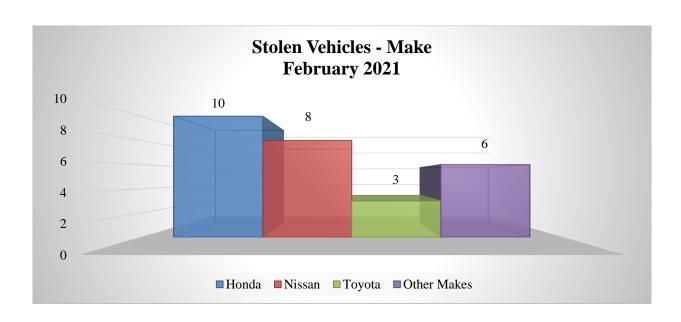
#### **Stolen Vehicle**

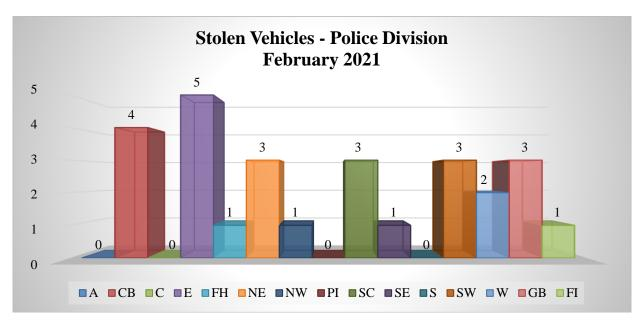
In February 2021, stolen vehicles decreased by 23% with 27 incidents, compared to 35 over the same period in 2020. 6 or 22% of vehicles stolen for the month were recovered.



Stolen Vehicles Recovered February 2021









# National Reported Crimes New Providence District February 2021 vs 2020

Crimes Against the Person	2021	2020	% CHANGE
Murder	10	4	150
Attempted Murder	0	0	0
Manslaughter	0	0	0
Rape	3	4	-25
Attempted Rape	0	2	-100
Unlawful Sexual Intercourse	8	7	14
Armed Robbery	24	33	-27
Robbery	9	4	125
Attempted Robbery	3	3	0
Sub-Total	57	57	0
Crimes Against the Property	2021	2020	% CHANGE
Burglary	2	18	-89
Housebreaking	41	48	-15
Shopbreaking	13	39	-67
Stealing	62	62	0
Stealing from Vehicle	48	64	-25
Stolen Vehicle	23	31	-26
Sub-Total	189	262	-28
Total	246	319	-23

# National Reported Crimes New Providence District Breakdown February 2021

Crimes Against the Person	A	СВ	C	E	FH	NE	NW	PI	SC	SE	S	SW	W	Total
Murder	0	0	0	0	0	1	1	0	3	0	4	1	0	10
Attempted Murder	0	0	0	0	0	0	0	0	0	0	0	0	0	0
Manslaughter	0	0	0	0	0	0	0	0	0	0	0	0	0	0
Rape	0	0	0	0	0	0	1	0	0	0	0	1	1	3
Attempted Rape	0	0	0	0	0	0	0	0	0	0	0	0	0	0
Unlawful Sex	0	0	0	0	2	2	0	0	0	2	0	1	1	8
Armed Robbery	0	0	0	2	1	2	0	0	8	3	4	3	1	24
Robbery	0	0	1	0	0	2	2	0	1	1	0	1	1	9
Attempted Robbery	0	1	0	0	0	0	0	0	0	0	0	1	1	3
Sub Total	0	1	1	2	3	7	4	0	12	6	8	8	5	57
Crimes Against the Property	A	СВ	C	E	FH	NE	NW	PI	SC	SE	S	SW	W	Total
Burglary	0	1	0	1	0	0	0	0	0	0	0	0	0	2
Housebreaking	0	2	0	5	2	1	0	0	6	9	3	12	1	41
Shopbreaking	0	0	0	0	0	4	0	0	0	3	1	4	1	13
Stealing	0	8	1	13	2	4	1	3	4	4	3	14	5	62
Stealing from Vehicle	1	9	3	4	3	7	1	0	2	6	0	8	4	48
Stolen Vehicle	0	4	0	5	1	3	1	0	3	1	0	3	2	23
Sub Total	1	24	4	28	8	19	3	3	15	23	7	41	13	189
TOTAL	1	25	5	30	11	26	7	3	27	29	15	49	18	246

# National Reported Crimes Grand Bahama & Northern Bahamas District (Abaco & Bimini) February 2021 vs 2020

Crimes Against the Person	2021	2020	% CHANGE
Murder	1	2	-50
Attempted Murder	0	1	-100
Manslaughter	0	0	0
Rape	0	0	0
Attempted Rape	1	0	100
Unlawful Sexual Intercourse	4	0	400
Armed Robbery	0	0	0
Robbery	2	1	100
Attempted Robbery	0	0	0
Sub-Total	8	4	100
Crimes Against the Property	2021	2020	% CHANGE
Burglary	1	1	0
Housebreaking	11	17	-35
Shopbreaking	4	9	-56
Stealing	12	29	-59
Stealing from Vehicle	4	1	300
Stolen Vehicle	3	3	0
Sub-Total	35	60	-42
Total	43	64	-33

# National Reported Crimes Grand Bahama & Northern Bahamas District (Abaco & Bimini) Breakdown February 2021

Crimes Against the Person	A	C	EMR	NE	SW	WE	AB GBNB	BI GBNB	Total
Murder	0	1	0	0	0	0	0	0	1
Attempted Murder	0	0	0	0	0	0	0	0	0
Manslaughter	0	0	0	0	0	0	0	0	0
Rape	0	0	0	0	0	0	0	0	0
Attempted Rape	0	0	1	0	0	0	0	0	1
Unlawful Sex	0	0	2	0	0	0	2	0	4
Armed Robbery	0	0	0	0	0	0	0	0	0
Robbery	0	0	0	0	0	1	1	0	2
Attempted Robbery	0	0	0	0	0	0	0	0	0
Sub Total	0	1	3	0	0	1	3	0	8
Crimes Against the Property	A	C	EMR	NE	SW	WE	AB GBNB	BI GBNB	TOTAL
Burglary	0	0	0	0	1	0	0	0	1
Housebreaking	0	2	0	1	2	0	6	0	11
Shopbreaking	0	1	0	0	1	0	1	1	4
Stealing	1	4	1	0	2	0	4	0	12
Stealing from Vehicle	0	1	0	0	1	0	2	0	4
Stolen Vehicle	0	1	1	0	0	0	1	0	3
Sub Total	1	9	2	1	7	0	14	1	35

# National Reported Crimes Family Islands District (Central & Southern Bahamas) February 2021 vs February 2020

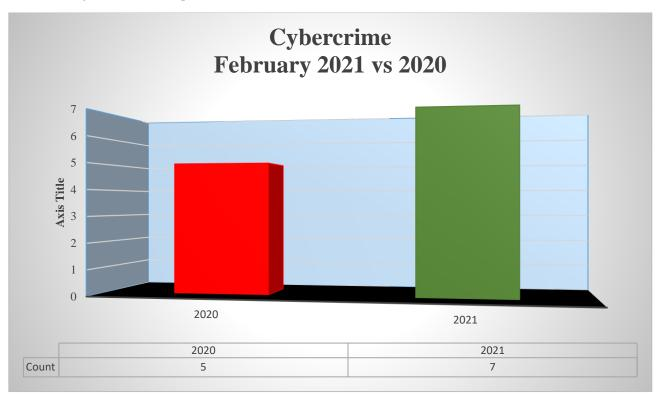
Crimes Against the Person	2021	2020	% CHANGE
Murder	1	2	-50
Attempted Murder	0	0	0
Manslaughter	0	0	0
Rape	1	0	100
Attempted Rape	1	0	100
Unlawful Sexual Intercourse	0	1	-100
Armed Robbery	1	0	100
Robbery	0	1	-100
Attempted Robbery	1	0	100
Sub-Total	5	4	25
Crimes Against the Property	2021	2020	% CHANGE
Burglary	1	0	100
Housebreaking	8	7	14
Shopbreaking	3	6	-50
Stealing	12	11	9
Stealing from Vehicle	0	1	-100
Stolen Vehicle	1	1	0
Sub-Total	25	26	-4
Total	30	30	0

# National Reported Crimes Family Islands District Breakdown (Central & Southern Bahamas) February 2021

Crimes Against Person	AC	AN	BE	CI	EL	EX	IN	LI	M	RC	SS	Total
Murder	0	0	0	0	1	0	0	0	0	0	0	1
Attempted Murder	0	0	0	0	0	0	0	0	0	0	0	0
Manslaughter	0	0	0	0	0	0	0	0	0	0	0	0
Rape	0	0	0	0	0	0	1	0	0	0	0	1
Attempted Rape	0	0	0	0	0	0	1	0	0	0	0	1
Unlawful Sex	0	0	0	0	0	0	0	0	0	0	0	0
Armed Robbery	0	0	0	0	0	1	0	0	0	0	0	1
Robbery	0	0	0	0	0	0	0	0	0	0	0	0
Attempted Robbery	0	0	0	0	0	0	0	1	0	0	0	1
Sub Total	0	0	0	0	1	1	2	1	0	0	0	5
Crimes Against Property	AC	AN	BE	CI	EL	EX	IN	LI	M	RC	SS	Total
Burglary	0	0	0	0	1	0	0	0	0	0	0	1
Housebreaking	0	0	1	1	3	2	0	0	0	0	1	8
Shopbreaking	0	0	0	0	2	0	0	1	0	0	0	3
Stealing	0	3	1	0	3	5	0	0	0	0	0	12
Stealing from Vehicle	0	0	0	0	0	0	0	0	0	0	0	0
Stolen Vehicle	0	0	1	0	0	0	0	0	0	0	0	1
Sub Total	0	3	3	1	9	7	0	1	0	0	1	25
TOTAL	0	3	3	1	10	8	2	2	0	0	1	30

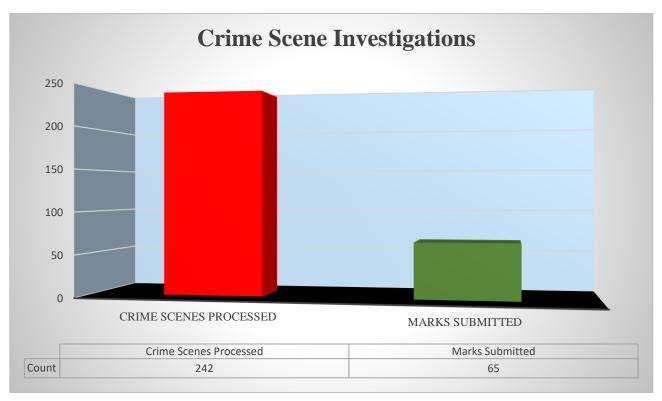
## Cybercrime

In February 2021, cybercrime increased by 40% with 7 incidents, compared to 5 in 2020. These cases include libel, hacking, extortion, computer misuse, threats and so on.



## **Crime Scene Investigation**

For the period February 2021, two hundred and forty-two crime scenes were processed and 65 latent print marks were submitted for evidence.



# Illegal Firearm Discovery and Seizure Demographics February 2021

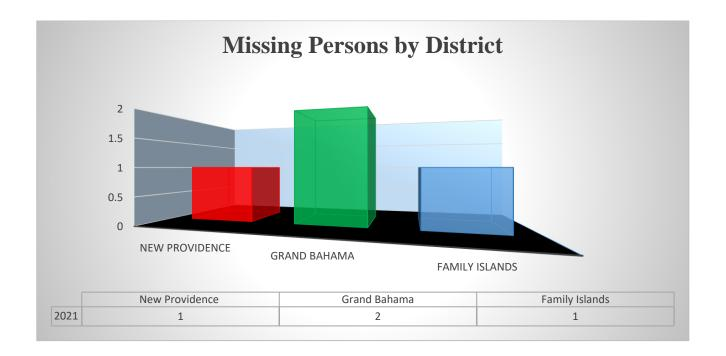
Illegal Firearm Discovery/Seizure - Firearm Type											
Pistol	Revolver	Rifle	Shotgun	Total							
21	2	3	0	26							

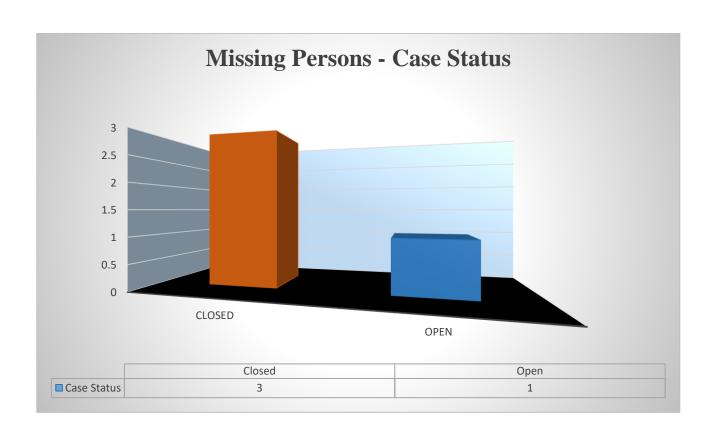
Firearm Discovery/Seiz	zure By Division
Unit	Firearm
Airport	0
Cable Beach	0
Central	0
Eastern	1
Fox Hill	0
Northeastern	4
Northwestern	3
Paradise Island	0
South Central	3
Southeastern	2
Southern	3
Southwestern	1
Western	0
Central -GB	4
EMR –GB	0
Northeastern –GB	0
Southwestern –GB	1
West End –GB	0
Abaco	3
Eleuthera	1
Total	26

	Түре оғ	Drugs		(	GRAND TOTAL		
	COCAINE				0.28 lbs.		
	Hashish						
	Marijuana			109.59 lbs.			
	MARIJUANA PLANTS				3 plants		
	MARIJUANA COOKIES				42 cookies		
	MARIJUANA RICE KRISP	IES			6 rice krispies		
	Marijuana Fudge						
	MARIJUANA BROWNIE				3 brownies		
	MARIJUANA GUMMIES				2,150 packs		
	Marijuana Gummie-bi	EARS					
	MARIJUANA CHOCOLAT	Е					
	Marijuana Candies						
FEBRUARY 2021	Marijuana Face Pasti	E					
Y 2	Marijuana Dough						
AR	Marijuana Icing						
RU	Marijuana Liquid						
EB I	MARIJUANA LOTION						
H	Marijuana Oil						
	CBD OIL						
	METHYLENEDIOXYAMPH	HETAMINE TABLETS			5 tablets		
	XANAX TABLETS TABLE	TS					
	ECSTASY TABLETS				26 tablets		
	PERCOXET TABLETS						
	TOTAL CASES				146		
	CASES PROSECUTED				95		
	PERSONS ARRESTED				160		
	PERSONS CHARGED				124		
	PERSON ARRESTED	AMOUNT ARRESTED		MOUNT HARGE	AMOUNT NOT CHARGED		
	ADULT	153		119	34		
	JUVENILE	7		5	2		
		160		124	36		

## **Missing Persons**

The Royal Bahamas Police Force investigated 4 reported incidents of missing persons throughout the Commonwealth of the Bahamas. A total of 3 cases have been solved and the missing individuals were found safe. One case remains open under investigation.





# Emergency Powers Order COVID-19 Breaches by District February 2021

<b>Emergency Powers Order (Offences)</b>	New Providence	Grand Bahama	Family Islands	Total
Attending social gathering	8	0	0	8
Other Breach	18	27	20	65
Curfew Breach	29	72	5	106
Fail to enforce social distancing	0	1	0	1
Fail to implement sanitizing requirements	0	0	0	0
Failure to carry government ID	5	27	1	33
Failure to social distance	0	1	1	2
Failure to utilize curbside business	0	0	0	0
Failure to wear face mask	3	7	0	10
Hosting social gathering	12	2	0	14
Operating prohibited business	28	1	0	29
Permit person on premises w/o mask	0	1	0	1
Permit person to inside dining	0	0	0	0
Sub Total	103	139	27	269

# Other Police Activities All Bahamas February 2021 vs 2020

Other Activities	2021	2020	% Change
Police Field Check Patrols	937	426	120
Assistance Requested	188	456	-59
Persons Searched	7	65	-89
Electronic Monitoring Breach	11	15	-27
Breach of Bail – Witness Tampering	0	0	0
Breach of Bail – Fail to sign in	1	0	100
Police Stop and Search	7	4	75
Alarm Activation	62	42	48
Fire Alarms	7	8	-13
Road Checks	100	76	32
Warrants Executed	91	105	-13

Other Community Activities	2021	2020	% Change
Police Escorts	154	149	3
Police Visits	1,836	914	101
School Visits	194	87	123
Community Policing Initiatives	224	58	286
COVID 19 Assistance	0	0	0

# **Complaints Against Police Officers**

# February 2021

Complaints Against Police Officers									
Case Type	Total								
Civilians	20								
Police	6								
Corruption	0								
Total	26								

	Case Status - Civilian Matters										
Under Investigation Complaint Withdrawn Unfounded Subjudice Civil Action Advised/ Warning Compensation Pending Total											
15	0	1	0	4	0	0	20				

	Case Status – Internal Matters												
Under Investigation	Discharge / Acquittal	Withdrawn / No Further Action	Warning / Informally Resolved	Conviction	Unfounded/ Unsubstantiated/ Insufficient Evidence	Before Tribunal	Total						
6	0	0	0	0	0	0	6						

Case Status - Corruption Matter												
Under Investigation	Complaint Withdrawn	Unfounded/ Unsubstantiated/ Insufficient Evidence	Before Tribunal	Total								
0	0 0 0 0 0											

# Fire Calls – All Bahamas February 2021 vs 2020

	Fire Calls – All B	ahamas				
Type of Call	2021	2020	% Change			
Building	18	13	38			
Vehicles	19	12	58			
Bush	18	22	-18			
Special Service	3	5	-40			
False Alarms	23	35	-34			
Boat	0	0	0			
Bomb Threat	1	0	100			
Electrical	7	5	40			
Rubbish	31	25	24			
Miscellaneous	3	3	0			
Total Calls	123	120	3			
<b>Total Estimated Damages</b>	343,150.00	146,000	135			

	Fire Calls - Break	adown			
Category	2021	2020	% Change		
Death by Fire	0	0	0		
Fire Injuries	1	0	100		
Investigated Fires	0	0	0		
Arson Matters	13	2	550		
Extrication	1	2	-50		
Family Island Fires	0	0	0		
Family Island Deaths	0	0	0		
Family Island Injuries	0	0	0		
Major Fires	0	0	0		
Accidental Fires	4	7	-43		
<b>Insured Estimated Damages</b>	\$271,250.00	\$58,500.00	364		
<b>Uninsured Estimated Damages</b>	\$71,900.00	\$87,500.00	-18		

# Miscellaneous Incidents All Bahamas February 2021 vs 2020

Misce	llaneous Incidents –	All Bahamas				
Category	2021	2020	% CHANGE			
Alarm Activation	62	42	48			
Assault	148	122	21			
Assault Police Officer	16	8	100			
Attempted Breaking	2	4	-50			
Attempted Stealing	8	10	-20			
Bomb Threat	1	0	100			
Causing Damage	125	125	0			
Causing Harm	116	82	41			
Child Abuse	7	2	250			
Child Neglect	1	1	0			
Disturbance	100	110	-9			
Gunshot Reports	119	101	18			
Lost Passport	73	130	-44			
Loud Music	6	3	100			
Stealing from Vehicle (Minor)	106	138	-23			
Stealing (Minor)	94	103	-9			
Sudden Death (Natural Causes)	83	72	15			
Threats of Death	83	94	-12			
Threats of Harm	84	63	33			
Wounding	9	10	-10			
TOTAL	1243	1220	2			

# Miscellaneous Incidents – Divisional Breakdown All Bahamas February 2021

				N	/liscells	aneous	Incide	nts _	Polic	e Divis	ions					
Category	A	СВ	C	E	FH	NE	NW	PI	SC	SE	S	sw	w	GB	FI	Total
Alarm Activation	1	1	0	4	0	1	2	5	0	0	0	0	0	41	7	62
Assault	0	3	7	11	6	12	11	1	15	15	15	24	3	12	13	148
Assault Police Officer	0	0	1	0	0	0	1	1	2	0	0	2	0	6	3	16
Attempted Breaking	0	0	0	0	0	0	0	0	0	0	0	0	0	2	0	2
Attempted Stealing	0	0	0	0	1	1	0	0	0	2	0	2	0	1	1	8
Bomb Threat	0	0	0	0	0	0	1	0	0	0	0	0	0	0	0	1
Causing Damage	0	2	8	2	5	8	8	3	12	13	13	20	4	18	9	125
Causing Harm	0	0	3	5	7	3	4	0	12	10	21	10	2	24	15	116
Child Abuse	0	0	0	0	1	0	0	0	1	1	0	3	0	1	0	7
Child Neglect	0	0	0	0	1	0	0	0	0	0	0	0	0	0	0	1
Disturbance	0	3	1	4	3	0	2	0	2	4	4	6	4	47	20	100
Gunshots Report	0	0	2	6	0	28	11	0	5	13	29	17	2	6	0	119
Lost Passport	1	1	0	2	2	4	5	0	11	9	6	13	1	12	6	73
Loud Music	0	0	0	1	1	1	0	0	0	0	0	0	0	3	0	6
Stealing from Vehicle (Minor)	0	14	8	8	4	16	4	1	7	20	3	13	1	6	1	106
Stealing (Minor)	0	3	2	13	4	5	5	0	10	9	5	14	7	12	5	94
Sudden Death (Natural Causes)	0	3	2	3	3	7	3	2	4	13	0	7	4	22	10	83
Threats of Death	0	0	4	10	8	8	4	1	12	4	10	11	1	7	3	83
Threats of Harm	0	1	4	4	4	5	3	1	11	6	4	5	1	22	13	84
Wounding	0	0	1	0	0	0	1	0	2	0	2	3	0	0	0	9
Total	2	31	43	73	50	99	65	15	106	119	112	150	30	242	106	1243

# Domestic Related Cases All Bahamas February 2021 vs 2020

<b>Domestic Related Cases</b>	2021	2020	% CHANGE
Murder	1	1	0
Attempted Murder	0	0	0
Assault	71	27	163
Assault with a deadly weapon	9	6	50
Assistance Requested	14	42	-67
Causing Damage	26	15	73
Causing Harm	38	18	111
Disturbance	16	9	78
Domestic Reports (General)	46	9	411
Fighting	1	0	100
Grievous Harm	1	1	0
Harassment	2	0	200
Shooting	1	0	100
Stabbing	1	0	100
Threat of Arson	3	0	300
Threat of Harm	24	8	200
Threat of Death	18	11	64
Trespassing	0	0	0
Wounding	2	2	0
TOTAL	274	149	84

# Domestic Related Cases Divisional Breakdown February 2021

Domestic Related Cases	A	СВ	C	E	FH	NE	NW	PI	SC	SE	S	SW	W	GB	FI	Total
Murder	0	0	0	0	0	0	0	0	0	0	0	0	1	0	0	1
Attempted Murder	0	0	0	0	0	0	0	0	0	0	0	0	0	0	0	0
Assault	0	0	1	8	2	2	5	0	9	11	7	14	2	4	6	71
Assault with a deadly weapon	0	1	0	0	0	1	0	0	0	2	0	2	0	2	1	9
Assistance Requested	0	0	0	0	0	1	0	1	1	1	0	0	0	9	1	14
Causing Damage	0	1	2	0	0	2	1	0	2	2	4	6	1	2	3	26
Causing Harm	0	0	0	1	3	1	3	0	5	5	5	4	0	7	4	38
Disturbance	0	0	0	1	0	0	0	0	1	1	0	1	2	5	5	16
Domestic Reports	0	2	0	5	0	4	0	1	1	6	0	3	2	9	13	46
Fighting	0	0	0	0	0	0	0	0	0	0	0	0	0	1	0	1
Grievous Harm	0	0	0	0	0	0	0	0	0	0	1	0	0	0	0	1
Harassment	0	0	0	1	0	0	0	0	0	1	0	0	0	0	0	2
Shooting	0	0	0	0	0	0	0	0	0	0	0	0	1	0	0	1
Stabbing	0	0	0	0	0	0	0	0	0	1	0	0	0	0	0	1
Threat of Arson	0	0	0	0	0	0	0	0	0	1	0	2	0	0	0	3
Threat of Harm	0	0	2	1	2	2	0	1	4	1	3	2	0	3	3	24
Threat of Death	0	0	1	6	3	0	0	0	3	0	1	2	0	0	2	18
Trespassing	0	0	0	0	0	0	0	0	0	0	0	0	0	0	0	0
Wounding	0	0	0	0	0	0	0	0	0	0	1	1	0	0	0	2
Total	0	4	6	23	10	13	9	3	26	32	22	37	9	42	38	274

# Gender Based Violence February 2021

	Year			2021					2020		
	District	Total	F	emales		T-4-1	Total	F	'emales		7D-4-1
	District	Males	Juvenile	Adult	%	Total	Males	Juvenile	Adult	%	Total
	All Bahamas	11	0	1	8	12	5	0	3	38	8
Murder	New Providence	9	0	1	10	10	3	0	1	25	4
Mu	Grand Bahama	1	0	0	0	1	2	0	0	0	2
	Family Islands	1	0	0	0	1	0	0	2	100	2
Att Murder	All Bahamas	0	0	0	0	0	1	0	0	0	1
lurc	New Providence	0	0	0	0	0	0	0	0	0	0
# N	Grand Bahama	0	0	0	0	0	1	0	0	0	1
At	Family Islands	0	0	0	0	0	0	0	0	0	0
స్టా	All Bahamas	7	0	1	13	8	3	0	1	25	4
Shooting	New Providence	7	0	1	13	8	2	0	1	33	3
ho	Grand Bahama	0	0	0	0	0	0	0	0	0	0
<i>S</i> 2	Family Islands	0	0	0	0	0	1	0	0	0	1
န	All Bahamas	9	0	0	0	9	5	0	0	0	5
Stabbing	New Providence	7	0	0	0	7	5	0	0	0	5
stał	Grand Bahama	1	0	0	0	1	0	0	0	0	0
31	Family Islands	1	0	0	00	1	0	0	0	0	0
	All Bahamas	0	0	4	100	44	0	1	3	75	4
Rape	New Providence	0	0	3	100	3	0	1	3	75	4
8.3	Grand Bahama	0	0	0	0	0	0	0	0	0	0
	Family Islands	0	0	1	100	1	0	0	0	0	0
<b>₽</b> ₽ _	All Bahamas	48	3	67	57	118	48	2	33	40	83
Zausing Harm	New Providence	29	2	48	61	79	29	2	26	46	57
Causing Harm	Grand Bahama	10	1	13	54	24	11	0	6	35	17
	Family Islands	9	0	6	40	15	8	0	1	11	9
Jo	All Bahamas	40	2	44	51	86	44	0	51	54	95
reats o	New Providence	36	2	36	49	74	36	0	47	57	83
Threats of Death	Grand Bahama	4	0	5	56	9	4	0	3	43	7
	Family Islands	0	0	3	100	3	4	0	1	20	5
of	All Bahamas	53	0	34	39	87	31	0	32	51	63
hreats Harm	New Providence	31	0	22	42	53	23	0	27	54	50
Threats o	Grand Bahama	16	0	4	20	20	2	0	0	0	2
	Family Islands	6	0	8	57	14	6	0	5	45	11
of vith o er	All Bahamas	1	0	0	0	1	1	0	0	0	1
S. C. m v mt t truggen	New Providence	1	0	0	0	1	1	0	0	0	1
Poss. of Firearm with intent to endanger	Grand Bahama	0	0	0	0	0	0	0	0	0	0
	Family Islands	0	0	0	0	0	0	0	0	0	0
Assault with deadly weapon	All Bahamas	26	0	11	30	37	23	0	8	26	31
Assault ith deadi weapon	New Providence	18	0	9	33	27	20	0	7	26	27
Assault ith deadl weapon	Grand Bahama	4	0	2	33	6	2	0	1	33	3
	Family Islands	4	0	0	0	4	1	0	0	0	1

# Police Involved Shootings February 2021 vs 2020

Encounters with Armed Suspects								
Incidents 2021 2020 % CHANGE								
Police Involved Shootings 1 2 -50								

	Encounters with Armed Suspects by Division															
Year	Year A CB C E FH NE NW PI SC SE S SW W GB FI Total															
2021	0	0	0	0	0	0	0	0	1	0	0	0	0	0	0	1
2020	0	0	0	0	0	1	0	0	1	0	0	0	0	0	0	2

Status of Armed Suspect								
Status         2021         2020         % CHANGE								
Deceased	1	2	-50					
Injured	0	1	-100					

# Suicide Incidents February 2021 vs 2020

Category	2021	2020	% CHANGE
Suicide	0	0	0
Attempted Suicide	4	2	100

Category	New Providence	Grand Bahama	Family Island	Total
Suicide	0	0	0	0
Attempted Suicide	4	0	0	4

Suicide by Gender								
Age Range	Ma	ales	Fem	nales	To	tal		
	2021	2020	2021	2020	2021	2020		
0-17	0	0	0	0	0	0		
18-30	0	0	0	0	0	0		
31-45	0	0	0	0	0	0		
46-60	0	0	0	0	0	0		
61 & Older	0	0	0	0	0	0		
Unknown	0	0	0	0	0	0		
Total	0	0	0	0	0	0		


Attempted Suicide by Gender								
Age Range	Ma	ales	Fem	ales	Total			
	2021	2020	2021	2020	2021	2020		
0-17	0	0	0	0	0	0		
18-30	0	0	4	0	4	0		
31-45	0	0	0	1	0	1		
46-60	0	0	0	0	0	0		
61 & Older	0	0	0	0	0	0		
Unknown	0	0	0	1	0	1		
Total	0	0	4	2	4	2		

## Drowning Incidents February 2021 vs 2020

Category	2021	2020	% Change
Drowning	0	0	100

Category	2021	2020	2019	2018	2017
Drowning	0	0	0	0	0

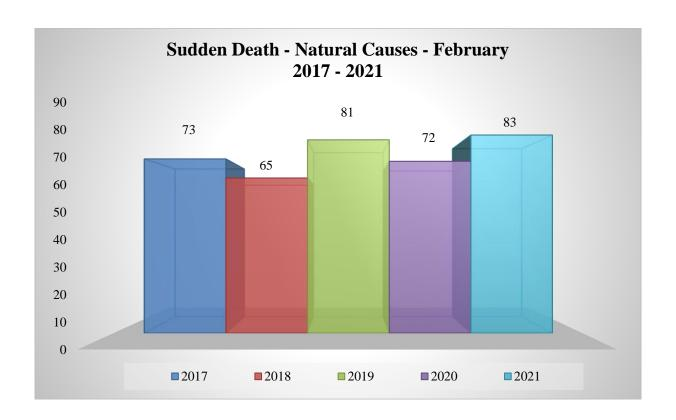
Drownings by Gender								
A se Dones	M	ales	Fen	nales	To	tal		
Age Range	2021	2020	2021	2020	2021	2020		
0-17	0	0	0	0	0	0		
18-30	0	0	0	0	0	0		
31-45	0	0	0	0	0	0		
46-60	0	0	0	0	0	0		
61 & Older	0	0	0	0	0	0		
Unknown*	0	0	0	0	0	0		
Total	0	0	0	0	0	0		



## Sudden Death – Natural Causes February 2017 – 2021

Incident	2021	2020	% Change
Sudden Death (Natural Causes)	83	72	15

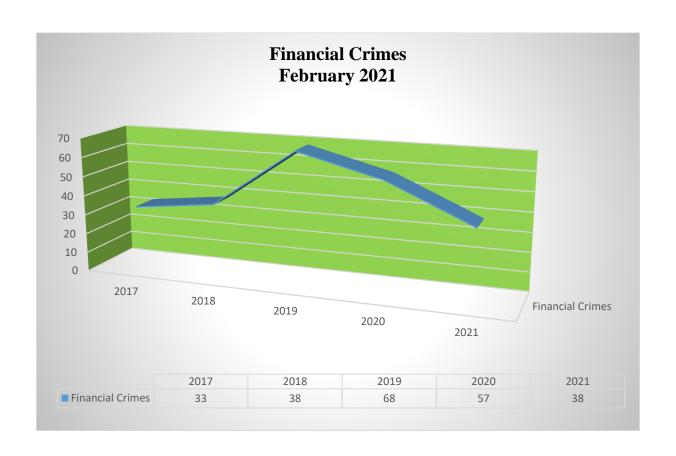
Incident	2021	2020	2019	2018	2017
Sudden Death (Natural Causes)	83	72	81	65	73

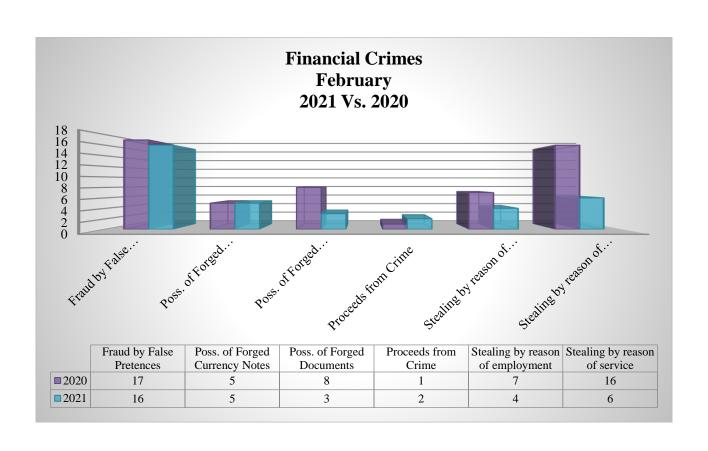


# Financial Crimes February 2021 vs 2020

Incident	2021	2020	% Change
Bribery	0	0	0
Extortion	1	1	0
Falsification of Accounts	0	0	0
Forgery	1	2	-50
Fraud by False Pretences	16	17	-6
Possession of Forged Currency Notes	5	5	0
Possession of Forged Documents	3	8	-63
Proceeds from Crime	2	1	100
Stealing by reason of employment	4	7	-43
Stealing by reason of service	6	16	-63
Uttering Forged Currency Notes	0	0	0
Uttering Forged Documents	0	0	0
Sub-Total	38	57	-33

Incident	2021	2020	2019	2018	2017
Bribery	0	0	0	1	0
Extortion	1	1	1	0	0
Falsification of Accounts	0	0	0	0	0
Forgery	1	2	1	0	0
Fraud by False Pretences	16	17	20	5	2
Possession of Forged Currency Notes	5	5	9	8	2
Possession of Forged Documents	3	8	2	5	1
Proceeds from Crime	2	1	0	0	9
Stealing by reason of employment	4	7	9	6	5
Stealing by reason of service	6	16	21	13	14
Uttering Forged Currency Notes	0	0	4	0	0
Uttering Forged Documents	0	0	1	0	0
Sub-Total	38	57	68	38	33

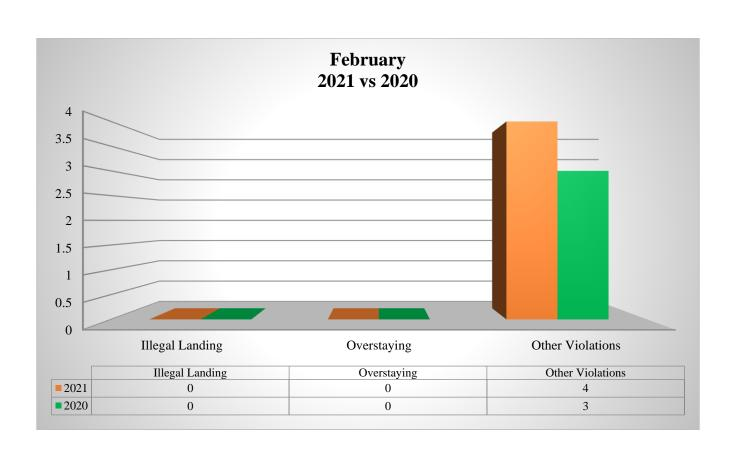




## Immigration Violations January 2021 vs 2020

Category	2021	2020	% Change
Illegal Landing	0	0	0
Overstaying	0	0	0
Other Violation	4	3	33

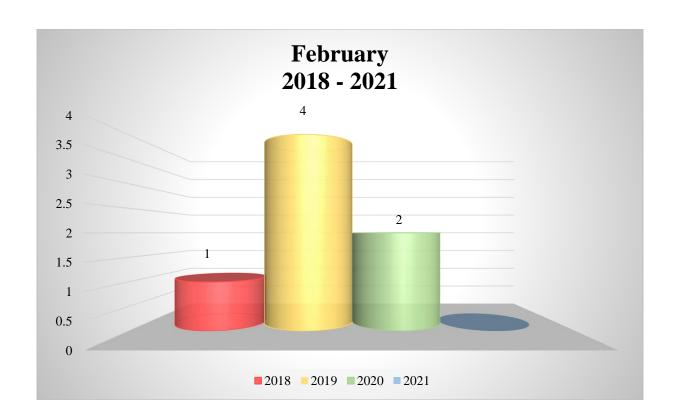
Incident	2021	2020	2019	2018	2017
Illegal Landing	0	0	0	0	0
Overstaying	0	0	1	0	0
Other Violation	4	3	5	1	9



## Human Smuggling February 2021 vs 2020

Category	2021	2020	% Change
Trafficking in Persons	0	2	-100

Incident	2021	2020	2019	2018	2017
Trafficking in Persons	0	2	4	1	0



# Traffic Incidents – All Bahamas February 2021 vs 2020

Fixed Penalty Notices – All Bahamas				
Category	2021	2020	% CHANGE	
Fixed Penalty Notices	2,812	2,776	1	

Road Accident Reports				
Category	2021	2020	% CHANGE	
Fatal Accidents	2	7	-71	
Damage only	452	700	-35	
Hit & Run	82	121	-32	
Minor Injuries	125	194	-36	
Serious Injuries	10	3	233	

Victims of Fatal Accidents				
Category	2021	2020	% CHANGE	
Fatal Crash Victims	2	7	-71	

Road Accident Reports by District					
Accident Type	New Providence	Grand Bahama	Family Islands	Total	
Fatality	0	1	1	2	
Damage only	373	67	12	452	
Hit & Run	75	7	0	82	
Minor Injuries	98	20	7	125	
Serious Injuries	1	7	2	10	

# Training February 2021 Internal, External & International

Training Session	# of Participants
AS 400 Supervisory Training	1
Safety in the Workforce & Environmental Control Nursing Seminar	1
AS 400 Initial Training	3
Bahamas National Drug Council Uniform Officers Virtual Conference	6
ATV Training Course	14
K-9 Tactical Training Course	19
Enforcement Training Webinar	23
Domestic Violence Seminar	557
Total	624